HAFELE

Häfele Slido Design 100-S Sliding door fitting









- > Rustic sliding door fitting in black with lacquered finish
 - > Visible functional details



Area of application: For 1-leaf sliding doors Version: With anti-derailment device

Door weight: ≤100 kg

With running track 2,000 mm: 750–1,000 mm, with running track 2,500 mm: 1,001–1,250 mm Depending on the running track > Door width:

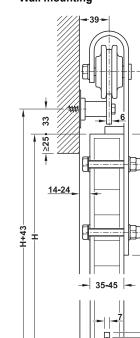
> For internal opening width:

30

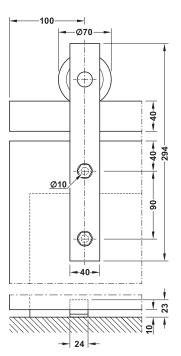
> Door thickness: 35–45 mm

Not height adjustable Adjustment facility: Installation: Wall mounting

Wall mounting







Track flush with door

06.02.2018 ID 1929

DGH-B 2015, HDE-en, 06/15; Dimensional data not binding. We reserve the right to alter specifications without notice.



\rightarrow Set with running track, for 1 door

Model	Supplied with	Door width mm	Length mm	Cat. No.
100-S	2 running gears	750–1000	2000	941.32.000
	1 running track 2 stoppers (left and right) 1 wall mounting set 2 anti-derailment devices 1 floor guide 1 hex key 1 drill bit Ø 8.5 mm	1001–1250	2500	941.32.004

Note

Running track cut be cut to size on site. The cutting edge must be finished (ground and colour-matched).

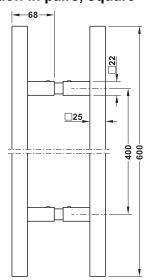
Note

Drilling distances for mounting the running track 2,000 mm on the wall: 100/450/450/450/450/100, pre-drilled (5 times) Drilling distances for mounting the running track 2,500 mm on the wall: 125/450/450/450/450/450/125, pre-drilled (6 times)

ightarrow Pull handle, installation in pairs, square



DGH-B 2015, HDE-en, 06/15; Dimensional data not binding. We reserve the right to alter specifications without notice.



Drill	hole	in	wood	α	R	5	mm

> Material:	Stainless steel
> For door thickness:	Wood 37-50 mm

Finish/colour	Cat. No.
Graphite black	903.00.983

17.04.2018 ID 1976